

Compact Vise with Machinable Jaws

for 5-axis machining applications and machining centers with a smaller work envelope



- Vise repeatability = +/-.0005!
- Jaws available in aluminum and 4140 Steel


- Vise body and segment assembly manufactured from 4140 hardened steel for maximum rigidity, accuracy and clamping pressure.
- Machinable jaws allow maximum part contact – ensuring a rigid, accurate workholding fixture.
- Vise accepts Toolex® SnapLock Jaws for maximum flexibility and reduced set-up time
- Tool kit included: vise handle, pry wrench and hex key(s).
- Clamping Pressures:
 4" up to 6,000 lbs.; 6" up to 12,000 lbs.
- Solid end construction eliminates jaw lift on fixed jaw end.



Jaws can be changed in seconds, greatly improving your efficiency and reducing set-up time. Also available in extra tall and wide configurations.



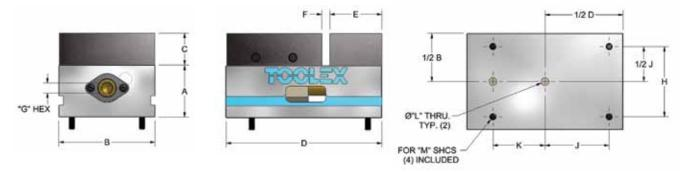
Thru-body mounting eliminates need for clamping outside the body. Drainage slots evacuate coolant and chips, keeping the segment screw free of debris.



Maximize workholding by using Mitee-Bite® TalonGrip™ and VersaGrip™ clamps with your SnapLock Jaws. Perform aggressive machining operations while clamping on as little as .060" of an inch.

800-543-4071 www.te-co.com

109 Quinter Farm Road Union, OH 45322



Vise only

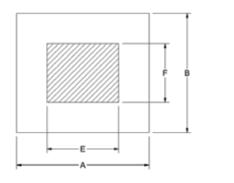
Vise Size	Part Number	А	В	c	D	Е	F	G	н	J	К	L	M
4" 6"	RWS405X RWS605X		4.000 6.000	- -	6.650 9.750	- -	- -	0.500 0.625	2.875 4.375		2.000 3.250		.312-18 .375-16

Vise with Steel Machinable Jaws

Vise Size	Part Number	A	В	c	D	Е	F	G	н	J	к	L	M	Jaw Set No.
4" 6"	RWS405XST RWS605XST	2.500 3.250			6.650 9.750		0.350 0.500		2.875 4.375		2.000 3.250		-	SSJ415X SSJ615X

Vise with Aluminum Machinable Jaws

Vise Size	Part Number	А	В	c	D	E	F	G	н	J	К	L	M	Jaw Set No.
4" 6"	RWS405XAL RWS605XAL					1.875 3.250							-	SSJ405X SSJ605X









Jaw Sets

Vise Size				А	В	C	D	E	F	G
4"	2-pc. Set	SSJ405X	SSJ415X	4.250	3.94	1.500	1.875	2.250	2.060	1.060
4"	Movable Jaw	SSJ4200	SSJ4024	4.250	3.94	1.500	-	2.250	2.060	1.060
4"	Fixed Jaw	SSJ4027	SSJ4025	–	3.94	1.500	1.875	–	–	–
6"	2-pc. Set	SSJ605X	SSJ615X	5.812	5.94	2.000	3.250	3.063	2.810	1.280
6"	Movable Jaw	SSJ6200	SSJ6024	5.812	5.94	2.000	-	3.063	2.810	1.280
6"	Fixed Jaw	SSJ6027	SSJ6025	–	5.94	2.000	3.250	–	–	–

800-543-4071 www.te-co.com